ORIGINAL ARTICLE

Composition and structure of the molluscan assemblage associated with a *Cymodocea nodosa* bed in south-eastern Spain: seasonal and diel variation

Pablo Marina · Javier Urra · José L. Rueda · Carmen Salas

Received: 16 May 2011/Revised: 20 January 2012/Accepted: 24 January 2012/Published online: 11 February 2012 © Springer-Verlag and AWI 2012

Abstract The molluscan taxocoenosis associated with a Cymodocea nodosa seagrass bed was studied throughout 1 year in Genoveses Bay, in the MPA "Parque Natural Cabo de Gata-Níjar" (south-eastern Spain). A total of 64,824 individuals were collected and 54 species identified. The molluscan fauna was mainly composed of gastropods (99.56% of individuals, 43 spp.). The families Rissoidae (72.98%, 11 spp.) and Trochidae (16.93%, 7 spp.) were the most abundant and diversified in terms of number of species. Rissoa monodonta (47.1% dominance), Rissoa membranacea (25.1%) and Gibbula leucophaea (11.6%) proved the top dominant species in both diurnal and nocturnal samples. Bivalves (0.41%, 10 species) and cephalopods (0.03%, 1 species) represented only a low percentage of the molluscan taxocoenosis. The molluscan assemblage was mainly composed of species with a wide geographical distribution in Europe, followed by strictly Mediterranean species. The abundance was significantly higher in the cold (December, March) than in the warm months (June, July). Species richness (S) was higher in nocturnal than in diurnal samples, reaching maximal values in diurnal samples of

Communicated by Heinz-Dieter Franke.

Electronic supplementary material The online version of this article (doi:10.1007/s10152-012-0294-3) contains supplementary material, which is available to authorized users.

 P. Marina · J. Urra · C. Salas (⊠)
 Departamento de Biología Animal, Universidad de Málaga, Campus de Teatinos s/n, 29071 Málaga, Spain
 e-mail: casanova@uma.es

J. L. Rueda (🖂)

Centro Oceanográfico de Málaga, Instituto Español de Oceanografía, Puerto pesquero s/n, 29640 Fuengirola, Spain e-mail: jose.rueda@ma.ieo.es March and June. Shannon–Wiener diversity (H') values were generally higher in nocturnal samples than in diurnal ones, displaying minimum values in December and June, respectively. Evenness was similar in diurnal and nocturnal samples, with maximum values in July in both groups. *S* and H' were also significantly different between diurnal and nocturnal samples. Multivariate analyses based on both qualitative and quantitative data showed a significant seasonal and diel variation. Diel changes revealed to be more distinct than seasonal ones.

Keywords Molluscs · Seasonal dynamics · Diel dynamics · Mediterranean Sea · Seagrass

Introduction

Studies on different topics of seagrass beds have increased in the last decades, stimulated by their high ecological importance for coastal systems and the fact that they are among the most endangered coastal habitats, with a regression worldwide affecting biodiversity on both local and global scales (Short and Neckles 1999; Hemminga and Duarte 2000; Duarte 2002). In Europe, soft bottom seagrass beds have experienced a strong decline due to human impacts (e.g. eutrophication, intense illegal trawling activities) that have resulted in a significant loss of beds and their associated communities (Duarte 2002; Boström et al. 2006; Rueda et al. 2009b). Some of these beds even disappeared before their ecological role could be studied. Studies on the associated fauna, their spatial and temporal variation as well as their trophic interactions are of special interest to evaluate the importance of seagrass beds for the local biodiversity and to improve the management of local fisheries resources.

Four true autochthonous seagrass species occur in the Mediterranean Sea, Posidonia oceanica, Cymodocea nodosa, Zostera marina and Nanozostera noltii (Green and Short 2003). Other seagrass species are more restricted to estuaries and brackish-water lagoons (Ruppia ssp.) or have been introduced in the last century (Halophila stipulacea) (Green and Short 2003). The faunistic communities of Posidonia oceanica have been thoroughly studied over the last decades (Russo et al. 1984a, b; Templado 1984; Russo and Vinci 1991; Russo et al. 1991; Gambi et al. 1992; Sánchez-Jerez et al. 1999; Francour 1997), and the same applies to the communities associated with Zostera marina (Jacobs and Huisman 1982; Jacobs et al. 1983; Currás et al. 1993; Mattila et al. 1999; Rueda et al. 2008; 2009a, b; Rueda and Salas 2008). In contrast, the fauna of C. nodosa beds have scarcely been studied (García-Raso et al. 2006; Barberá et al. 2001; Guidetti and Bussotti 2000; Sánchez-Jerez et al. 1999; Ledoyer 1966; Sfriso et al. 2001; Brito et al. 2005), especially with regard to the temporal patterns of molluscan assemblages (Chemello et al. 1997; Terlizzi and Russo 1997; Tuya et al. 2001). In addition to seasonal changes, there is a diel variability related to short-term movements of the animals during the day-night cycle along the seagrass shoots or from adjacent habitats. There is some information on the diel variation in seagrass beds regarding organisms with high mobility such as fish (Gray et al. 1998; Griffiths 2001; Petrakis et al. 2001; Guest et al. 2003) and crustaceans (Vance 1992; Vance et al. 1994; Guest et al. 2003; García-Raso et al. 2006), but relevant information on molluscan taxocoenoses is scarce (Templado 1982; Le Loeuff and Intès 1999; Mattila et al. 1999; Sánchez-Jerez et al. 1999; Rueda et al. 2008).

The seagrass Cymodocea nodosa has a temperate-subtropical distribution including the Mediterranean Sea and the North-East Atlantic (from southern Portugal to Senegal, Madeira, Canary Islands) (Green and Short 2003). Together with P. oceanica, it probably represents one of the most important and abundant seagrasses in Mediterranean coastal systems (Mazzella et al. 1993). It has been treated as a pioneer species, capable of colonizing soft bottoms under a wide range of conditions and generally growing faster than other seagrass species in the Mediterranean Sea (Marbá et al. 2004). The aims of this study were to characterize the composition and structure of the molluscan assemblage of C. nodosa and to analyse the seasonal and diel changes throughout an annual cycle. The results should be compared to those from beds of other seagrass species with higher habitat complexity and lower growth rates, such as Posidonia oceanica or Zostera marina (Templado 1982; Rueda et al. 2008). The starting hypotheses were that (1) faunistic assemblages would be similar to those of other soft bottom seagrass species; (2) seasonal changes may occur as reported for other types of vegetated bottoms (seagrass beds, macroalgae); and (3) there are diel changes of the assemblages due to the nocturnal feeding activities of some mollusc species.

Materials and methods

Study area

The sampling site is located off Genoveses beach, in the Natural Park of Cabo de Gata-Níjar, Almería, Spain. In this area, Cymodocea nodosa occurs patchily distributed at depths between 4 and 15 m (García-Raso et al. 2006). The sediment is mainly composed of clean fine sands with less than 5% of mud and 2% of organic matter (González et al. 2007, 2008). The studied seagrass bed has an extension of ca. 10,000 m² with coverage values between 40 and 70% and leaf biomass between 50 and 60 g DW m⁻² (González et al. 2007, 2008). Leaf production in this bed is 135.6 mg DW shoot⁻¹ year ⁻¹, and herbivory loss has been estimated to be ca. 2 mg shoot⁻¹ year ⁻¹ (Cebrián et al. 1996). Water temperature ranges from 15°C in winter to 24°C in summer. Salinity remains almost constant throughout the year due to the low rainfall (less than 200 mm per year) and fresh water input in the area (e.g. absence of rivers and streams). Nevertheless, it can reach 37.4 psu in summer, with similar values from the surface to 25 m depth.

Sample collection and laboratory procedures

Samples were taken in the C. nodosa bed at depths between 10 and 14 m in different seasons (July 1999, December 1999, March 2000 and June 2000), in the morning (always between 11.00 and 13.00) and in moonless nights (at least 2 h after sunset), using a small Agassiz trawl at a speed of 1 knot (1.85 km h^{-1}). This trawl has a dredge frame of 72 cm width and a net mesh of 3 mm (knot to knot). In spite of the relatively large mesh size, there was probably no significant underestimation of the abundance of juveniles as usually large amounts of material were collected which stretched the net and therefore clogged the mesh size. Each haul lasted for 10 min, thus covering an area of ca. 222 m². This area was larger than that normally sampled in studies on the macrofauna of seagrass communities (1 m² or less: Jacobs et al. 1983 and Currás et al. 1993; 6 m²: Sánchez-Jerez et al. 1999), but similar to that used in some fish studies (243 m²: Mattila et al. 1999). Such large areas were also sampled in studies of other benthic components such as decapods (García-Raso et al. 2006). At each sampling date, two or three replicates were normally taken during the day and also during the night, except in June 2000. In this month, only a single sample could be collected because the amount of material collected in the C.

nodosa bed (during both daytime and night) was more than twice as high as in previous samplings due to a massive proliferation of filamentous algae, mainly *Ectocarpus* s.l.

The fauna of each sample was sieved over mesh sizes of 10, 7, 5, 3 and 1 mm, and the different size fractions were stored separately in 70% ethanol. This was done in order to facilitate sorting at the species level, and to help to separate juveniles from adults of some species. Each mollusc species was identified and their individuals per sample were counted. The complete material has been deposited in the Departamento de Biología Animal from the Universidad de Málaga (Spain).

Data analyses

Each species was characterized by (1) its abundance or density (numbers per 222 m² sampled area), (2) the frequency index (%F) as the percentage of samples in which the species was present (Glémarec 1969) and (3) the dominance index (%D) as the percentage of individuals of one particular species in a sample (Glémarec 1969). The species were also characterized in terms of their preference for different microhabitats within the *C. nodosa* bed, their feeding guilds and their biogeographical distribution, following similar categories as used by Rueda et al. (2009a) for molluscan assemblages associated with eelgrass beds in the Alboran Sea (Table 1).

In relation to microhabitat preference, the following categories were considered: (1) soft bottom infauna (SI), mainly bivalves, that are permanently buried in the sediment colonized by *C. nodosa*; (2) epibionts and ectoparasites (EP), that is, species that live on or feed on other, generally larger animals; (3) epifauna on vegetated substrates (VE), that is, species that live on *C. nodosa* leaves or on macroalgae; (4) hard bottoms epifauna (HE), that is, species generally found on rocks or shells; (5) organisms that live partly buried in soft bottoms (SB); (6) demersal species that occasionally bury in the sediment (DE), including species with high mobility such as cephalopods; and (7) soft bottom epifauna (SE), including gastropod and bivalve species that generally inhabit the sediment layer covered by *C. nodosa*.

According to feeding guilds, the following categories were considered: (1) predators (P), feeding on other mobile organisms such as molluscs or polychaetes; (2) scavengers (SC), feeding on remains of dead organisms; (3) deposit feeders (D), feeding on organic particles contained in the sediment covered by *C. nodosa*; (4) ectoparasites and specialized predators (E), living and feeding on much larger organisms; (5) filter feeders (F), capturing the seston particles with their gills and/or with mucous strings; (6) macroalgae grazers (AG); (7) seagrass grazers (SG), ingesting seagrass tissues; (8) microalgae or periphyton

grazers (MG), feeding on microalgae (e.g. diatoms) that cover the *C. nodosa* leaves; and (9) oophagous feeders (O), that is, gastropods that feed on egg masses of other organisms.

Information on microhabitat preference and feeding guilds has been obtained from the literature on the molluscan fauna associated with seagrass beds (Ledoyer 1962, 1966; Templado 1982; Hergueta 1996; Luque and Templado 2004; Quintas 2005; Rueda and Salas 2007) or from the general literature on molluscs ecology (Fretter and Graham 1962; Tebble 1966; Morton 1967; Graham 1971; Bouchet et al. 1979; Nordsieck and García-Talavera 1979; Kohn 1983; Russell-Hunter 1983; Luque 1984, 1986; Templado et al. 1993; Hayward and Ryland 1995; Salas 1996: Gómez-Rodríguez and Pérez-Sánchez 1997; Beesley et al. 1998; Rueda et al. 2009a). Additional information on the preference of species for different microhabitats within

 Table 1 Codes used in species characterization in relation to microhabitat preference, feeding guild and biogeographical distribution

Category	Code	Comments
Preferential substrate (microhabitat)	DE	Demersal that may bury
	EP	Epibionts & ectoparasites
	HE	Hard bottoms epifauna
	SB	Partly buried in soft bottoms
	SE	Soft bottoms epifauna
	SI	Soft bottoms infauna
	VE	Epifauna on vegetated substrates
Trophic group (feeding guild)	AG	Herbivores of macroalgae and epiphytes
	Р	Predators on mobile preys
	D	Deposit feeders
	Е	Ectoparasites and carnivores on preys without mobility
	F	Filter feeders
	MG	Microalgae herbivores
	SC	Scavengers
	SG	Seagrass-feeding herbivores
	0	Egg and spawn feeders
Biogeographical distribution	AF	Western Africa
	CN	Canary Islands
	IM	Ibero-Moroccan gulf
	ME	Mediterranean Sea (those species that occur only in the Alboran Sea are excluded from this sector)
	NE	Northern Europe
	WE	Western Europe

C. nodosa beds and feeding habits has been obtained during the present sampling and by laboratory observations.

The classification of the species with respect to their biogeographical distribution is problematic, due to the lack of consensus on geographical areas that have been established by different authors mainly on the basis of oceanographic characteristics (Ekman 1953; Briggs 1974; Longhurst 1998). In order to handle the geographical range in more detail, geographical areas were established on a finer scale as follows: (0) Alboran Sea, with all the species found in this study; (1) Mediterranean Sea beyond the Alboran Sea (ME); (2) Ibero-Moroccan Gulf (IM), including the southern coasts of Portugal and the Atlantic coasts of Andalusia (south-western Spain) and Morocco according to the faunistic lists given by Pallary (1920), Salas (1996), Rueda et al. (2000, 2001), Rueda and Salas (2003), Gofas et al. (2011) and to unpublished data of the Algarve 1988 expedition of the Muséum National d'Histoire Naturelle, Paris; (3) western Europe (WE), from Portugal to the southern coasts of the United Kingdom according to the data given by Nobre (1940), Tebble (1966), Graham (1971), Bouchet et al. (1979), Thompson and Brown (1976), Rolán (1983) and Rolán et al. (1990); (4) northern Europe (NE), from the southern coasts of the United Kingdom to Scandinavia based on data by Høisæter (1985) and Hansson (1998); (5) Canary Islands (CN), based on the works by Hernández et al. (2011) and Gómez-Rodríguez and Pérez-Sánchez (1997); and (6) western Africa (AF), from Mauritania to tropical western African coasts according to the information given by Gofas and Zenetos (2003) on western African species that also occur in the Alboran Sea. The presence of the species in the different geographical areas was noted and their chorotypes were established. For this purpose, a cluster was performed using the similarity index of Bray-Curtis (Bray and Curtis 1957), in which species with a similar biogeographical range were grouped. In this analysis, qualitative data (presence/absence of species in each area) were used without any further transformation and standardization. This multivariate analysis was carried out using the PRI-MER from Plymouth Marine Laboratory, UK (Clarke and Warwick 1994).

The taxocoenosis was characterized by its species richness (S) (number of species per sample), the Shannon-Wiener diversity index (Krebs 1989) and the evenness index (Pielou 1969). Abundance values and ecological indexes were tested for statistically significant changes over the diel and seasonal cycles using one-factor ANOVA (Underwood 1997) and non-parametric analysis of Mann-Whitney if data were not homoscedastic. The tests included comparisons of the diurnal samples (n = 8) vs nocturnal ones (n = 8) and seasonal samples of cold months (autumn and winter) (n = 10) vs those of warm months (spring and

summer) (n = 6). A Barlett test was carried out in order to verify the homogeneity of variances prior to ANOVA analyses. These statistical procedures were performed using the software SYSTAT 9 (SPSS).

The similarity between samples was evaluated using both qualitative (presence/absence) and quantitative data (fourth-root-transformed abundance data) of species per sample. The similarity index of Brav and Curtis (1957) was used as a meaningful and robust measure (Clarke 1993) for obtaining a cluster analysis (UPGMA method) and a MDS ordination with both qualitative and quantitative data (fourth-root-transformed data). Molluscan assemblages were also compared using an analysis of similarities (ANOSIM, Clarke and Green 1988), in relation to (a) diurnal (n = 8) vs nocturnal samples (n = 8) and (b) cold months (autumn and winter, n = 10) vs warm months samples (spring and summer, n = 6). This analysis is a non-parametric analogue to a multivariate analysis of variance (MANOVA) and compares ranked similarities between and within groups, which were selected a priori according to the studied factors (day vs night samples, cold season vs warm season samples). Finally, a SIMPER (SIMilarity PERcentage) analysis was done in order to know the contribution of the species to the similarity/dissimilarity within and between the same groups of samples. All these multivariate analyses were executed using the PRIMER software from Plymouth Marine Laboratory, UK (Clarke and Warwick 1994).

Results

Characterization of species and assemblages

A total of 54 species were identified, of which 30 spp. were collected in the diurnal samples and 52 spp. in the nocturnal ones. Gastopods represented the main group (43 spp.), followed by bivalves (10 spp.) and cephalopods (1 spp.) (Table 2). Two species (3.7% of the total species number), Dosinia lupinus and Doto sp., were restricted to the diurnal samples, while 24 species, (44.4%) such as Mitrella minor, Mangelia attenuata and Nassarius reticulatus, were restricted to the nocturnal samples. A total of 68,155 individuals were collected, with 28,154 in the diurnal and 40,001 in the nocturnal samples. In both diurnal and nocturnal samples, the molluscan fauna was mainly composed of gastropods (99.6% of the total number of individuals collected). The family Rissoidae was the most abundant family (73.7% of individuals and 11 spp.), followed by Trochidae (16.7% of individuals and 7 spp.), Nassariidae (4.2% and 5 spp.), Phasianellidae (3.0% and 1 sp.) and Neritidae (2.1% and 1 sp.). Bivalves with 10 spp. represented only ca. 0.4% of the individuals. Finally,

Table 2 Mollusc species found in the studied Cymodocea nodosa bed in south-eastern Spain

Species	Ν	%D	%FR	MH	FG	Biogeographical range					
							WE	CN	AF	IM	M
Gastropods											
Calliostoma granulatum (Born, 1778)	3	< 0.01	12.5	SE	Е	+	+	+		+	+
Calliostoma planatum Pollary, 1900*	379	0.58	87.5	SE	Е					+	+
Calliostoma zyziphinum (Linnaeus, 1758)	5	0.01	12.5	SE	Е	+	+			+	+
Gibbula ardens (von Salis, 1793)	594	0.92	87.5	VE	MG						+
Gibbula leucophaea (Philippi, 1836)*	7,524	11.61	100	VE	MG						+
Jujubinus exasperatus (Pennant, 1777)	7	0.01	25	HI	MG		+	+		+	+
Jujubinus striatus (Linnaeus, 1767)*	2,465	3.80	100	VE	MG		+	+		+	+
Tricolia tenuis (Michaud, 1828)*	1,900	2.93	100	VE	AG					+	+
Smaragdia viridis (Linnaeus, 1758)*	1,339	2.07	100	VE	SG			+		+	+
Pusillina inconspicua (Alder, 1844)	11	0.02	25	VE	MG	+	+			+	+
Pusillina philippi (Aradas & Maggiore, 1844)	161	0.25	12.5	VE	MG						+
Pusillina marginata (Michaud, 1830)	2	< 0.01	6.25	VE	MG	+	+			+	+
Rissoa guerinii Récluz, 1843*	106	0.16	81.25	VE	MG		+			+	+
Rissoa monodonta Philippi, 1836*	29,827	46.01	100	VE	MG						+
Rissoa membranacea (J. Adams, 1800)*	16,676	25.73	100	VE	MG	+	+			+	
Rissoa similis Scacchi, 1836	19	0.03	12.5	VE	MG					+	+
Rissoa variabilis (von Mühlfeldt, 1824)	1	< 0.01	6.25	VE	MG						+
Rissoa ventricosa Desmarest, 1814*	74	0.11	68.75	VE	MG						+
Rissoa violacea Desmarest, 1814*	428	0.66	100	VE	MG						+
Alvania rudis (Philippi, 1844)	1	< 0.01	6.25	VE	MG					+	+
Crepidula unguiformis Lamarck, 1822	1	< 0.01	6.25	SE	F						+
Bittium latreilli (Payraudeau, 1826)	23	0.04	75	SE	MG		+	+		+	+
Bittium reticulatum (da Costa, 1778)*	37	0.06	43.75	SE	MG	+	+			+	+
Cerithium lividulum Risso, 1826	1	< 0.01	6.25	HE	D			+		+	+
Tectonatica filosa (Philippi, 1844)	10	0.02	43.75	SB	Р			+	+	+	+
Lunatia pulchella (Risso, 1826)	11	0.02	25	SB	Р	+	+			+	+
Bolinus brandaris (Linnaeus, 1758)	2	< 0.01	12.5	SE	Р					+	+
Mitrella minor (Scacchi, 1836)	4	0.01	18.75	VE	0		+		+	+	+
Nassarius cuvieri (Payraudeau, 1826)*	2,618	4.04	87.5	SE	SC			+		+	+
Nassarius incrassatus (Strom, 1768)	23	0.04	43.75	SE	SC	+	+	+		+	+
Nassarius mutabilis (Linnaeus, 1758)	136	0.21	43.75	SE	SC						+
Nassarius pygmaeus (Lamarck, 1822)*	60	0.09	81.25	SE	SC	+	+			+	+
Nassarius reticulatus (Linnaeus, 1758)	30	0.05	25	SE	SC		+	+		+	+
Philine aperta (Linnaeus, 1767)	1	< 0.01	6.25	SB	Р	+	+			+	+
Cancellaria cancellata (Linnaeus, 1767)	10	0.02	18.75	SE	Р			+	+	+	
Mangelia attenuata (Montagu, 1803)	1	< 0.01	6.25	SE	Р	+	+			+	+
Bela laevigata (Philippi, 1836)	1	$<\!\!0.01$	6.25	SE	Р					+	+
Ringicula auriculata (Menard, 1811)	1	< 0.01	6.25	SB	Р			+	+	+	+
Bulla striata Bruguière, 1792	1	< 0.01	6.25	SB	Р			+	+	+	+
Aplysia fasciata Poiret, 1789	2	< 0.01	12.5	SE	AG						
Aplysia punctata Cuvier, 1803	38	0.06	12.5	SE	AG	+	+	+		+	+
Doto sp.	1	< 0.01	6.25	VE	Е						
Pleurobranchaea meckelii (Leue, 1813)	4	0.01	12.5	SE	Р				+	+	+
Bivalves											
Musculus costulatus (Risso, 1826)	3	< 0.01	12.5	SE	F	+	+	+		+	+
Musculus subpictus (Cantraine, 1835)*	66	0.10	68.75	SE	F	+	+	+		+	+

Table 2 continued

Species	Ν	%D	%FR	MH	FG	Biogeographical range					
						NE	WE	CN	AF	IM	ME
Mytilaster minimus (Poli. 1795)	1	< 0.01	6.25	SE	F		+	+		+	+
Flexopecten flexuosus (Poli, 1975)	2	< 0.01	6.25	SE	F			+		+	+
Anomia ephippium Linnaeus, 1758	118	0.18	62.5	EP	F	+	+	+		+	+
Parvicardium vroomi van Artsen, Moolenbeek y Gittenberger, 1984	2	< 0.01	6.25	VE	F					+	+
Spisula subtruncata (da Costa, 1778)	7	0.01	12.5	SI	F	+	+	+		+	+
Ervilia castanea (Montagu, 1803)	61	0.94	18.75	SI	F		+	+		+	+
Chamelea gallina (Linnaeus, 1758)	8	0.01	31.25	SI	F					+	+
Dosinia lupinus (Linnaeus, 1758)	1	< 0.01	6.25	SI	F	+	+	+		+	+
Cephalopods											
Sepietta oweniana (d'Orbigny 1840)	17	0.03	37.5	DE	Р	+	+			+	+

For each species are indicated total numbers of individuals collected (N), frequency values (%F), dominance values (%D), preferred microhabitat (MH), feeding guild (FG) and biogeographical range. * represents those species illustrated in figures of the supplementary material. For codes, see Table 1

cephalopods with 17 individuals of a single species (*Sepietta oweniana*) made the smallest contribution (<0.1%) to the molluscan taxocoenosis.

The top ten dominant species of the diurnal and nocturnal samples are indicated in Table 3. In both assemblages, the dominant species were the rissoids Rissoa monodonta (53.4% in diurnal and 41.4% in nocturnal assemblages, %D) and Rissoa membranacea (20.2 and 29.1%, respectively), followed by Gibbula leucophaea (11.1%), Jujubinus striatus (3.7%) and Tricolia tenuis (3.5%) during the day and by G. leucophaea (11.9), N. cuvierii (4.7%) and J. striatus (3.8%) during the night. Due to the high dominance of these 7 gastropod species, the other 47 spp. showed dominance values of less than 1% (Table 2). A total of 7 spp. were found in all diurnal samples (%F = 100%): Gibbula leucophaea, Jujubinus striatus, Tricolia tenuis, Smaragdia viridis, Rissoa monodonta, Rissoa membranacea and Rissoa violacea (Table 3). These species plus Calliostoma planatum, Nassarius cuvierii and Nassarius pymaeus were also found in all nocturnal samples. Thus, there were a high number of species that were not highly dominant but nevertheless occurred in most or even all samples from the Cymodocea nodosa bed, independent of time and season.

Microhabitat preference and feeding guilds

Regarding microhabitat preference, the studied molluscan assemblage was dominated by epifaunal species of soft bottoms (40.7%), followed by species associated with seagrass or macroalgae (35.2%), soft bottom infauna and species that live partly buried in the sediment (both < 10%). In the diurnal samples, species associated with seagrass and macroalgae were the dominant group in number of species (46.67%), followed by epifaunal species of soft bottoms (26.67%) (Table 4). In the nocturnal samples, in contrast, epifaunal species of soft bottoms were dominant (42.31%), followed by those of seagrass and macroalgae (34.62%). In relation to abundance values, species associated with seagrass and macroalgae dominated in both diurnal (96.3%) and nocturnal samples (93.1%).

Microalgal grazers (31.5% of the species), predators (20.4%) and filter feeders (20.4%) were the most frequent feeding guilds. In terms of abundance, microalgal grazers were highly dominant (>90% individuals), followed by macroalgal grazers and scavengers (each < 5%). Other feeding guilds such as egg feeders (*Mitrella minor*) and seagrass feeders (*Smaragdia viridis*) were less abundant (<2%). In the diurnal samples, microalgal grazers and filter feeders dominated in species number, while nocturnal samples showed an increase in the number of predators (from 2 to 11 spp.) and scavengers (from 3 to 5 spp.) (Table 4). In terms of abundance, microalgal grazers dominated in both diurnal and nocturnal samples (ca. 90%), with an increase in predators and scavengers in the nocturnal samples.

Biogeographical remarks

The recorded molluscan species display different patterns of biogeographical distribution. These were obtained in a cluster using the Bray–Curtis similarity index and qualitative data on the presence/absence of the species in different biogeographical areas (Fig. 1). Information on the biogeographical distribution could not be obtained for 4 spp., which were thus excluded from the analyses. The main groups are (1) strictly Mediterranean species (ME) (9 spp., 17.3%) such as the dominant *Rissoa monodonta* and

Table 3 Top dominant (%*D*) and frequent (%*F*) molluscan species in the global (diurnal + nocturnal), diurnal and nocturnal assemblages associated with a *C. nodosa* bed (10–14 m depth)

Total		Diurnal			Nocturnal					
Species	Ν	%D	Species	Ν	%D	Species	Ν	%D		
Dominant species										
Rissoa monodonta	30,961	47.1	Rissoa monodonta	13,247	53.4	Rissoa monodonta	16,580	41.4		
Rissoa membranacea	16,531	25.1	Rissoa membranacea	5,023	20.2	Rissoa membranacea	11,653	29.1		
Gibbula leucophaea	7,646	11.6	Gibbula leucophaea	2,755	11.1	Gibbula leucophaea	4,769	11.9		
Nassarius cuvierii	2,617	4.0	Jujubinus striatus	926	3.7	Nassarius cuvierii	1,882	4.7		
Jujubinus striatus	2,270	3.4	Tricolia tenuis	867	3.5	Jujubinus striatus	1,539	3.8		
Tricolia tenuis	1,980	3.0	Nassarius cuvierii	736	3.0	Tricolia tenuis	1,033	2.6		
Smaragdia viridis	1,367	2.1	Smaragdia viridis	462	1.9	Smaragdia viridis	877	2.2		
Gibbula ardens	502	0.8	Gibbula ardens	289	1.2	Calliostoma planatum	358	0.9		
Rissoa violacea	415	0.6	Rissoa violacea	150	0.6	Gibbula ardens	305	0.8		
Calliostoma planatum	395	0.6	Pusillina philippi	74	0.3	Rissoa violacea	278	0.7		
Total			Diurnal			Nocturnal				
Species	%I	-R	Species		%FR	Species		%FR		
Frequent species										
Tricolia tenuis	100	0	Gibbula leucophaea		100	Calliostoma planatum		100		
Smaragdia viridis	100	0	Jujubinus striatus		100	Gibbula leucophaea	!	100		
Gibbula leucophaea	100	0	Tricolia tenuis		100	Jujubinus striatus		100		
Jujubinus striatus	100	0	Smaragdia viridis		100	Tricolia tenuis		100		
Rissoa monodonta	100	0	Rissoa monodonta		100	Smaragdia viridis		100		
Rissoa membranacea	100	0	Rissoa membranacea		100 Rissoa monodonta		100 Rissoa monodonta			100
Rissoa violacea	100	0	Rissoa violacea		100	Rissoa membranace	a	100		
Nassarius cuvieri	8	7.5	Gibbula ardens		87.5	Rissoa violacea		100		
Calliostoma planatum	8	7.5	Musculus subpictus		87.5	Nassarius cuvieri		100		
Gibbula ardens	8	7.5	Calliostoma planatum	75 Nassarius pygmaeus		7	100			
Nassarius pygmaeus	8	1.2	Rissoa guerinii	75 Gibbula ardens			87.5			
Rissoa guerinii	8	1.2	Bittium latreilli	75 Rissoa guerinii				87.5		
Bittium latreilli	7:	5	Nassarius cuvieri		75 Nassarius mutabilis			87.5		
Musculus subpictus	6	8.7	Rissoa ventricosa		62.5	Rissoa ventricosa		75		
Rissoa ventricosa	68	8.7	Nassarius pygmaeus	62.5 Bittium latreilli				75		

Gibbula leucophaea; (2) species with a wide distribution in Europe but absent from the Canary Islands (NE, WE, IM, ME) (9 spp., 17.3%), such as *Nassarius pygmaeus* and *Bittium reticulatum*; (3) species with a wide distribution including northern and western Europe, the Ibero-Moroccan Gulf, the Mediterranean Sea and the Canary Islands (NE, WE, IM, ME, CN) (8 spp., 15.4%), such as *Anomia ephippium* and *Nassarius incrassatus*; (4) species that mainly occur in the Mediterranean Sea and the Ibero-Moroccan Gulf (ME, IM) (8 spp., 15.4%), such as *Tricolia tenuis* and *Calliostoma planatum*, which ranked among the top ten dominant species; (5) species occurring in western Europe, the Ibero-Moroccan Gulf, the Mediterranean Sea and at the Canary Islands (WE, IM, ME, CN) (6 spp., 11.5%), such as the highly dominant Jujubinus striatus which is also associated with other seagrass species (e.g. Zostera marina); and (6) species occurring in the Mediterranean Sea, the Ibero-Moroccan Gulf and at the Canary Islands (ME, IM and CN) (4 spp., 7.7%), such as Nassarius cuvierii and Smaragdia viridis that feed on epidermal tissues of *C. nodosa*. Other interesting groups were represented by (1) Atlantic species from northern Europe (1 spp., 1.9%), such as Rissoa membranacea that was the second dominant species and is also highly dominant in other seagrass species in this area (e.g. Zostera marina), and (2) species that also occur in western Africa, such as Cancellaria cancellata, Bulla striata, Tectonatica filosa or Ringicula auriculata.

Table 4Percentages of speciesand individuals in relation totheir microhabitat preferenceand feeding guild affinity indiurnal and nocturnal samples

Number of s	species		Number of individuals					
	Day	Night		Night				
Microhabita	t preference							
VE	46.67	34.62	VE	96.32	93.06			
SE	26.67	42.31	SE	3.36	6.53			
EP	3.33	1.92	EP	0.23	0.15			
SI	13.33	5.77	SI	0.05	0.16			
DE	3.33	1.92	DE	0	0.04			
SB	3.33	9.62	SB	0.01	0.05			
HE	3.33	3.85	HE	0.02	0.01			
Feeding guil	ds							
MG	46.67	32.69	MG	91.08	88.36			
F	23.33	19.23	AG	3.49	2.68			
SC	10.00	9.62	SC	3.07	5.26			
Е	6.67	5.77	SG	1.86	2.19			
Р	6.67	21.15	F	0.39	0.43			
AG	3.33	5.77	Е	0.09	0.91			
SG	3.33	1.92	Р	0.02	0.14			
0	0	1.92	Ο	0	0.01			
D	0	1.92	D	0	0			

For codes, see Table 1

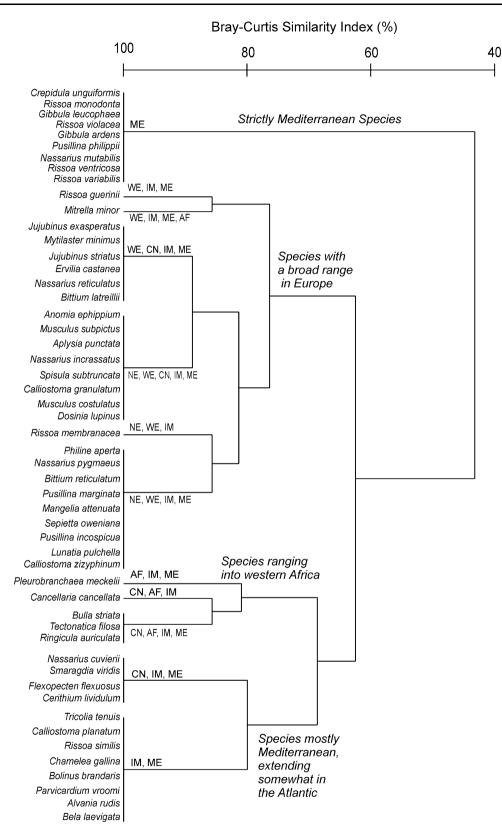
In summary, the molluscan species spectrum was mainly composed of species with a wide biogeographical distribution along the European Atlantic and the Mediterranean coasts (24 spp.). Strictly Mediterranean species (9 spp.) and species also occurring in the Ibero-Moroccan Gulf (8 spp.) represented the second group regarding the number of species. Species reaching the coasts of western Africa (6 spp.) were less represented than those occurring in northern Europe (18 spp.).

Seasonal and diel changes

Abundance values (N, individuals m⁻²) displayed seasonal changes with maxima during autumn and winter months (Mann–Whitney; factor 'cold–warm': U = 10.00, p <0.05), but diurnal and nocturnal values were not significantly different (factor 'diel': U = 21.00, p > 0.05) (Fig. 2). S displayed higher values in cold (December-March) than in warm months, but these differences were statistically not significant (one-factor ANOVA: factor 'cold-warm': F = 0.356, p > 0.05). Significant differences were found, however, in S values between day and night, with higher number of species in the nocturnal than in the diurnal samples (Fig. 2) (one-factor ANOVA: factor 'diel': F = 13.410, p < 0.005). The evenness (J') was rather stable throughout the year, with similar values in day and night samples between 0.4 and 0.6 (Fig. 2). No significant differences were found in relation to the diel (one-factor ANOVA: factor 'diel': F = 0.052, p > 0.05) nor to the seasonal variation (one-factor ANOVA: factor 'cold-warm': F = 4.077, p > 0.05). The Shannon-Wiener diversity index (H', \log_2) was also rather constant throughout the year, with maximum values in June (2.5 bits) and July (2.4 bits), but without significant differences among cold and warm months (one-factor ANOVA: factor 'cold-warm': F = 1.922, p = 0.215, p > 0.05). Nevertheless, H' values were significantly higher in nocturnal than in diurnal samples (one-factor ANOVA: factor 'diel': F = 10.5, p < 0.01). This difference was maximal in June, due to low *S* and *J'* values of the diurnal sample.

The MDS (based on Bray–Curtis similarity index) using qualitative (presence/absence of species) and quantitative data (fourth root of abundance) reflected a seasonal (coldwarm) and a diurnal-nocturnal grouping of samples (Fig. 3). One-factor ANOSIM analysis resulted in significant differences between diurnal and nocturnal samples when using qualitative or quantitative data (in both cases $R_{\text{ANOSIM}} = 0.28, p < 0.05$). Significant differences were also obtained when comparing samples from cold and warm months using qualitative ($R_{ANOSIM} = 0.61$, p <0.005) and quantitative data ($R_{\text{ANOSIM}} = 0.64, p < 0.005$). SIMPER analyses showed that the highest contribution for the diel variation was made by the absence of the predator species Nassarius mutabilis, Nassarius reticulatus and Lunatia pulchella from the diurnal samples and by the higher abundance of Nassarius cuvierii, Rissoa membranacea, Gibbula ardens, Calliostoma planatum and Jujubinus striatus in the nocturnal samples. Regarding seasonal

Fig. 1 Cluster displaying faunistic groupings in relation to their presence in different geographical sectors using qualitative data (presence/ absence) and the similarity index of Bray–Curtis (for codes, see "Materials and methods" and Table 1)



differences, the highest contribution to the variation was given by the low abundance of *Nassarius cuvierii*, *Anomia ephippium*, *Rissoa ventricosa*, *Gibbula leucophaea* and *Rissoa membranacea* in warms months (spring and summer) and of *Gibbula ardens*, *Bittium reticulatum* and *Pusillina philippi* in cold months (autumn and winter).

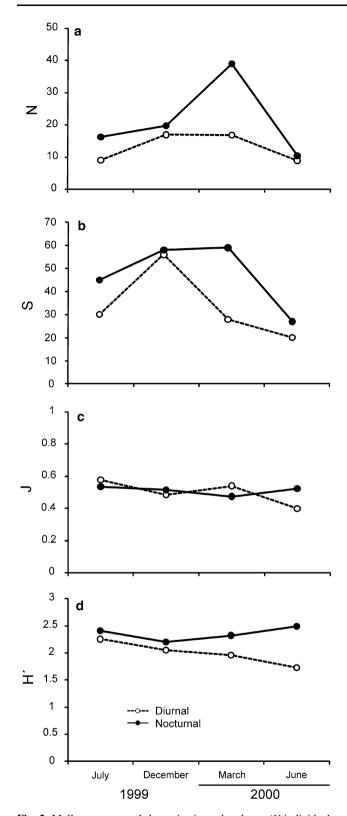


Fig. 2 Molluscan seasonal dynamics in **a** abundance (*N* individuals m^{-2}), **b** species richness (*S* species sample⁻¹), **c** evenness (*J*) and **d** Shannon–Wiener diversity index (*H'*) in a *Cymodocea nodosa* seagrass bed (10–14 m depth); diurnal samples (*dashed line* and *empty symbols*) and nocturnal samples (*continuous line* and *solid symbols*); means without error bars

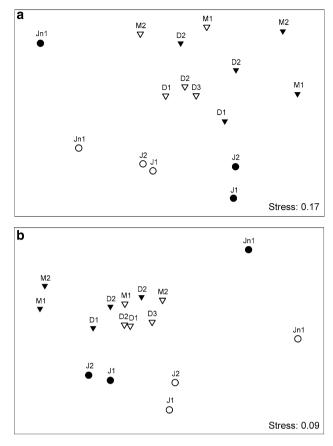


Fig. 3 MDS based on a qualitative (presence/absence) and b quantitative similarities (Bray–Curtis index) among the molluscan assemblages of different seasons (July 1999 to June 2000) and times of day in a *Cymodocea nodosa* bed (10–14 m depth); *empty symbols* = diurnal samples, *solid symbols* = nocturnal samples, *triangles* = cold month samples (*D* December, *M* March), *circles* = warm month samples (*J* July, *Jn* June)

Discussion

Composition and structure of the molluscan assemblage

As in some other studies on seagrass-associated molluscs (Arroyo et al. 2006; Rueda et al. 2008) and decapods (García-Raso et al. 2006), an Agassiz trawl was chosen for sampling in the present study. The sampling area (about 222 m² per transect) was thus much larger than in previous studies on molluscan biocoenoses of *Cymodocea nodosa* beds using corers or hand-towed nets (sampling areas of less than 10 m² per sample; Chemello et al. 1997; Terlizzi and Russo 1997; Tuya et al. 2001). On the one hand, sampling by corers or quadrats may be more representative of the complete (epifaunal and infaunal) assemblage (González et al. 2007; Rueda and Salas 2008), but on the other hand, due to the small sampling area in relation to the overall seagrass bed, rare species may easily escape notice,

resulting in an underestimation of the total number of species. This may have happened in the study of González et al. (2007), who sampled the same *C. nodosa* bed using corers and listed only 21 species (compared to 54 in the present study). Nevertheless, sampling with the Agassiz trawl could underestimate those species of the infauna that live burrowed deeply in the sediment, such as the bivalves *Loripes lacteus* or *Spisula subtruncata* (Ballesteros et al. 2004).

The composition and structure of the sampled molluscan assemblage was rather similar to those of Cymodocea nodosa beds in other parts of the Mediterranean Sea (Chemello et al. 1997; Terlizzi and Russo 1997). Gastropods were the dominant group in all cases, mainly the families Rissoidae and Trochidae, followed by bivalves and cephalopods. The number of species was similar to that of C. nodosa beds in Italy, where 53 spp. (Chemello et al. (1997) and 42 spp. (Terlizzi and Russo 1997) were recorded. Nevertheless, the faunistic composition varied differently. Only 5 species (Pusillina marginata, Gibbula ardens, Rissoa similis, Bittium latreilii and Jujubinus striatus) occurring in the C. nodosa bed of Genoveses were also reported by Chemello et al. (1997). Eight of the ten most dominant molluscs of the C. nodosa bed of Genoveses belong to the group of epifaunal species associated with vegetated bottoms; out of these, Smaragdia viridis and Rissoa membranacea are strictly associated with seagrasses (Rueda and Salas 2007; Rueda et al. 2009a), and other species such as Rissoa monodonta, Jujubinus striatus, Gibbula leucophaea and Tricolia tenuis are generally found in macroalgae or seagrass beds in southern Spain (Rueda and Salas 2003; Rueda et al. 2009a).

In beds of other seagrass species (e.g. Posidonia oceanica, Zostera marina, Nanozostera noltii), molluscs are also a dominant group, displaying normally higher densities than other abundant groups such as polychaetes (Sfriso et al. 2001) and crustaceans (e.g. amphipods: Sánchez-Jerez et al. 1999). The studied molluscan assemblage associated with C. nodosa shared some similarities with those of Zostera marina beds in the Alboran Sea (Arroyo et al. 2006; Rueda et al. 2008). In both assemblages, gastropods were the dominant group in number of species, with five of the top ten dominant species (Jujubinus striatus, Calliostoma planatum, Rissoa membranacea, Smaragdia viridis and Rissoa monodonta) of Z. marina beds showing high dominance values also in the studied C. nodosa bed. Nevertheless, the S values in C. nodosa beds were lower than in Z. marina and P. oceanica beds (Rueda et al. 2008; Como et al. 2008). This might be related to differences in sampling effort or to a lower habitat complexity of C. nodosa beds compared with those of Z. marina and P. oceanica with shoots that are generally longer and wider, and displaying higher numbers of leaves as well as (in the case of *P. oceanica*) a complex rhizome stratum (Green and Short 2003). This less complexity in habitat could also affect other faunistic groups, such as echinoderms, sponges and anthozoans, which are the preferred food of some molluscan species (e.g. eulimids, triphorids and epitonids, respectively) that were not found in the studied *C. nodosa* bed.

The dominant feeding guild in the C. nodosa bed of Genoveses was represented by microalgal grazers associated with the leaf stratum as it was also found for the epifauna associated with C. nodosa in Italy (Terlizzi and Russo 1997; Chemello et al. 1997) or with Z. marina (Mattila et al. 1999; Nakaoka et al. 2001; Rueda et al. 2009a). In these beds, predators represent another important group indicating high prey availability as it was reported for Z. marina beds of the Alboran Sea (García-Raso et al. 2004; Rueda et al. 2009a). The presence of the egg feeder Mitrella minor may point out the importance of this habitat as a spawning and nursery site for different species as found in Z. marina beds (Arroyo et al. 2006, Rueda et al. 2009a). The presence of seagrass feeders such as Smaragdia viridis is also of interest as in this way seagrass carbon might be allocated to higher trophic levels such as fish (Rueda and Salas 2007).

There is an increasing trend in the number of mollusc species from northern Europe to the south, with 380 spp. in the English Channel (Cornet and Marche-Marchad 1951), 660 spp. in Galicia (Rolán 1983; Rolán et al. 1990) and ca. 1,000 spp. in the Alboran Sea (Gofas et al. 2011). In *C. nodosa* beds of other parts of the Mediterranean, molluscan assemblages seem to have similar numbers of species as in southern Spain, with a high contribution of the families Rissoidae, Phasianellidae, Trochidae and Nassariidae (Terlizzi and Russo 1997; Chemello et al. 1997). Nevertheless, highly diverse molluscan assemblages associated with *C. nodosa* beds could also occur in more southern locations (western Africa, Canary Islands), where relevant studies are still very scarce and generally did not include intensive sampling efforts (Tuya et al. 2001).

The studied molluscan fauna was mainly composed of species with a wide biogeographical distribution, but also included species that are strictly Mediterranean (16.6%) and Mediterranean species that also occur in the Ibero-Moroccan Gulf (14.8%). The location close to the Alboran Sea and the Almeria-Oran front may influence the faunistic composition because of the presence of Mediterranean species not present in Atlantic *C. nodosa* beds. This oceanic front represents a natural barrier to dispersal and gene flow of many species from different groups (Galarza et al. 2009; Patarnello et al. 2007). On the other hand, there are also Atlantic species that do not occur in Mediterranean *C. nodosa* beds. This applies to *Rissoa membranacea*, which was supposed to reach the Ibero-Moroccan Gulf and

was recently also found in *Zostera marina* beds of the Alboran Sea (Rueda et al. 2008). This species also occurred at high densities in the *C. nodosa* bed of Genoveses, so this is possibly its first record in the Mediterranean Sea (except of the Alboran Sea). Nevertheless, it is unknown whether *R. membranacea* is synonymous with *R. elata, R. venusta, R. fragilis* or *R. grossa* occurring in *Zostera marina* beds of Italy and France, as there are serious taxonomic difficulties regarding this species complex.

According to García-Raso et al. (1992) and Ballesteros et al. (2004), there are two types of communities (inhabited by different species assemblages) associated with *C. nodosa* meadows, one type characteristic of shallow meadows (0–2 m deep between *P. oceanica* meadows and the coastline) in calm waters and on muddy-sandy bottoms and another one associated with meadows in more open waters on deeper sandy bottoms (more than 8–10 m deep, normally below the belt of *P. oceanica*). The molluscan assemblage of the present study seems to belong to the latter type of community.

Intra-annual and diel variation

Significant differences between cold and warm months were only found for abundance values, which were maximal in cold months (December and March). This agrees with the findings on other Mediterranean *C. nodosa* beds by Sfriso et al. (2001), whereas Terlizzi and Russo (1997) registered maximal values in spring and summer months, concurring with the maximum development of the *C. nodosa* bed. The low spring/summer abundance values in the present study could be related to the high availability of the macroalga *Ectocarpus* sp. that was collected extensively during those months, or to a lower probability of capturing molluscs with the trawl in warm months when the *C. nodosa* bed was also more developed.

Species richness values differed significantly between the day and night samples. A total of 24 species were only found during the night; most of them are predators such as *Nassarius mutabilis*, *Nassarius reticulatus* and *Lunatia pulchella*. H' and J' values were rather constant throughout the year, as was also found by Chemello et al. (1997) for molluscs from *C. nodosa* beds in Italy, and in nocturnal molluscan assemblages of *Z. marina* of the Alboran Sea (Rueda et al. 2008). By contrast, a seasonal trend with maximum values in summer was found for molluscan assemblages associated with *C. nodosa* beds of the Canary Islands (Tuya et al. 2001). In the present study, most of the significant differences were found between the diurnal and nocturnal assemblages, with higher values of *S* and H' in the nocturnal samples (Fig. 2).

Studies on diel changes in the molluscan fauna associated with seagrass meadows have revealed that these seem to be less acute than in other taxonomic groups such as decapods, amphipods and fishes (Templado 1982; Mattila et al. 1999; Le Loeuff and Intès 1999; Sánchez-Jerez et al. 1999; Rueda et al. 2008). The diurnal/nocturnal changes in the abundance of molluscs of C. nodosa were less marked than the seasonal ones. These findings differ from those on decapods in the same C. nodosa bed (García-Raso et al. 2006) and on molluscs of Z. marina (Rueda et al. 2008). Nevertheless, some significant diurnal/nocturnal changes were observed, mainly related to S and H', which were both higher during the night. Abundance values were also higher during the night, but this difference was statistically not significant. The absence of a strong diel pattern in abundance values could be due to the large contribution of some dominant species such as some rissoids (e.g. R. monodonta), which generally do not display diel movements (Templado 1982; Rueda et al. 2008). In C. nodosa beds, a high percentage of the species in nocturnal samples (45.8%) were sediment-linked predators or scavengers, which may forage at night-time as also found for other seagrass beds (Rueda et al. 2008). Nevertheless, the diel variation observed in the present study was less marked than those found for Z. marina and P. oceanica. This might relate to the lower habitat complexity and species diversity of C. nodosa meadows compared with those of other seagrass species (see above) as well as to a low differentiation between the sediment and the leaf stratum when compared with Posidonia oceanica beds (Templado 1982; Rueda et al. 2008).

Acknowledgments We are grateful to Enrique García-Raso, María Eugenia Manjón-Cabeza, Jose A. Reina, Vanesa Cobos, Vanessa Díaz and María Jose Martín, from UMA (Universidad de Málaga), for their help in the collection and processing of samples. Serge Gofas is thanked for his valuable help and knowledge during this study. We would like to thank the comments made by José L. Sánchez-Lisazo from the Universidad de Alicante in earlier drafts of this manuscript. The Spanish M.E.C. has financially supported this study with DGI-CYT funds, Project PB97-1116 "Estudio de la macrofauna de los fondos de fanerógamas marinas, *Zostera* y *Cymodocea*, del Sur de España".

References

- Arroyo MC, Salas C, Rueda JL, Gofas S (2006) Temporal changes of mollusc populations from a *Zostera marina* bed in southern Spain (Alboran Sea), with biogeographic considerations. Mar Ecol 27:417–430
- Ballesteros E, García Raso JE, Salas C, Gofas S, Moreno D, Templado J (2004) La comunidad de Cymodocea nodosa: flora y fauna. In: Luque AA, Templado J (coords) Praderas y bosques marinos de Andalucía. Consejería de medio ambiente, Junta de Andalucía, Sevilla, pp 146–152
- Barberá C, Cebrián M, Ribeiro da Cunha P, Sánchez Jerez P, Ramos Esplá AA (2001) Misidáceos asociados a fanerógamas marinas en el sudeste ibérico. Bol Inst Esp Oceanogr 17:97–106

- Beesley PL, Ross GJB, WellsA (1998) Mollusca: the Southern synthesis. Fauna of Australia, vol 5. CSIRO Publishing, Melbourne
- Boström C, Jackson EL, Simenstead CA (2006) Seagrass landscapes and their effects on associated fauna: a review. Estuar Coast Shelf Sci 68:383–403
- Bouchet P, Danrigal F, Huyghens C (1979) Seashells of Western Europe. American Malacologists Inc., Florida
- Bray RJ, Curtis JT (1957) An ordination of the uplands forest communities of southern Wisconsin. Ecol Monogr 27:325–347

Briggs JC (1974) Marine zoogeography. Mc Graw Hill, New York

- Brito MC, Martín D, Núñez J (2005) Polychaetes associated to a *Cymodocea nodosa* meadow in the Canary Islands: assemblage structure, temporal variability and vertical distribution compared to other Mediterranean seagrass meadows. Mar Biol 146:467–481
- Cebrián J, Duarte CM, Marbá N (1996) Herbivory on the seagrass *Cymodocea nodosa* (Ucria) Ascherson in contrasting Spanish Mediterranean habitats. J Exp Mar Biol Ecol 204:103–111
- Chemello R, Scotti G, Riggio S (1997) The molluscan assemblage of the leaf stratum in a *Cymodocea nodosa* bed of a marine coastal lagoon. Boll Malacol 33:69–76
- Clarke KR (1993) Non-parametric multivariate analyses of changes in community structure. Aust J Ecol 18:117–143
- Clarke KR, Green RH (1988) Statistical design and analysis for a "biological effects" study. Mar Ecol Prog Ser 46:213–226
- Clarke KR, Warwick RM (1994) Change in marine communities: an approach to statistical analysis and interpretation. Plymouth Marine Laboratory, UK
- Como S, Magni P, Baroli M, Casu D, De Falco G, Floris A (2008) Comparative analysis of macrofaunal species richness and composition in *Posidonia oceanica*, *Cymodocea nodosa* and leaf litter beds. Mar Biol 153:1087–1101
- Cornet R, Marche-Marchad I (1951) Inventaire de la faune marine de Roscoff, Mollusques. Trav Stat Biol Roscoff Suppl 5:1–80
- Currás A, Sánchez-Mata A, Mora J (1993) Estudio comparativo de la macrofauna bentónica de un fondo de *Zostera marina* y un fondo arenoso libre de cubierta vegetal. Cah Biol Mar 35:91–112
- Duarte CM (2002) The future of seagrass meadows. Environ Conserv 29:192–206
- Ekman S (1953) Zoogeography of the sea. Sidgwick and Jackson, London
- Francour P (1997) Fish Assemblages of *Posidonia oceanica* Beds at Port-Cros (France, NW Mediterranean): assessment of composition and long-term fluctuations by visual census. Mar Ecol 18:157–173
- Fretter V, Graham A (1962) British prosobranch molluscs. Their functional anatomy and ecology. Bartholomew Press, Dorking
- Galarza JA, Carreras-Carbonell J, Macpherson E, Pascual M, Roques S, Turner GF, Rico C (2009) The influence of oceanographic fronts and early-life-history traits on connectivity among littoral fishes species. PNAS 106:1473–1478
- Gambi MC, Lorenti M, Russo GF, Scipione MB, Zupo V (1992) Depth and seasonal distribution of some groups of the Vagile Fauna of the *Posidonia oceanica* Leaf Stratum: structural and trophic analyses. Mar Ecol 13:17–39
- García-Raso JE, Luque AA, Templado J, Salas C, Hergueta E, Moreno D, Calvo M (1992) Fauna y flora marinas del Parque Natural del Cabo de Gata-Nijar, Madrid
- García-Raso JE, Salas C, Gofas S, Barrajón A, García-Muñoz JE (2004) Las praderas de *Zostera marina*. La comunidad de *Zostera marina*: Flora y Fauna. In: Luque ÁA, Templado J (eds) Praderas y bosques marinos de Andalucía, Consejería de Medio Ambiente, Junta de Andalucía, Sevilla, pp 162–172
- García-Raso JE, Martín MJ, Díaz V, Cobos V, Manjón-Cabeza ME (2006) Diel and seasonal changes in the structure of a Decapod

(Crustacea: Decapoda) community of *Cymodocea nodosa* from Southeastern Spain (West Mediterranean Sea). Hydrobiologia 557:59–68

- Glémarec M (1969) Les peuplements benthiques du plateau continental Nord-Gascogne. PhD Thesis, University of Paris, France
- Gofas S, Zenetos A (2003) Exotic molluscs in the Mediterranean basin: current status and perspectives. Oceanogr Mar Biol 41:237–277
- Gofas S, Moreno D, Salas C (2011) Moluscos marinos de Andalucía. Servicio de Publicaciones e Intercambio Científico, University of Málaga, Spain
- Gómez-Rodríguez R, Pérez-Sánchez JM (1997) Moluscos Bivalvos de Canarias. Ediciones del Cabildo Insular de Gran Canaria, Gran Canaria
- González AR, Maestre MJ, Sánchez-Moyano E, García Gómez JC (2007) Comunidades de moluscos de las praderas de fanerógamas marinas (*Zostera marina* y *Cymodocea nodosa*) del sur de la Península Ibérica. Boll Malacol 43:13–20
- González AR, Guerra-García JM, Maestre MJ, Ruiz-Tabares A, Espinosa F, Gordillo I, Sánchez-Moyano JE, García-Gómez JC (2008) Community structure of caprellids (Crustacea: Amphipoda: Caprellidae) on seagrasses from southern Spain. Helgol Mar Res 62:189–199
- Graham A (1971) British Prosobranch and other operculate gastropod molluscs. Keys and notes for the identification of the species. Academic Press, London
- Gray CA, Chick RC, McElligott DJ (1998) Diel changes in assemblages of fishes associated with shallow seagrass and bare sand. Estuar Coast Shelf Sci 46:849–859
- Green EP, Short FT (2003) World Atlas of Seagrasses. University of California Press, California
- Griffiths SP (2001) Diel variation in the seagrass ichthyofaunas of three intermittently open estuaries in south-eastern Australia: implications for improving fish diversity assessments. Fish Manag Ecol 8:123–140
- Guest MA, Connolly RM, Loneragan NR (2003) Seine nets and beam trawls compared by day and night for sampling fish and crustaceans in shallow seagrass habitat. Fish Res 64:185–196
- Guidetti P, Bussotti S (2000) Fish fauna of a mixed meadow composed by the seagrasses *Cymodocea nodosa* and *Zostera noltii* in the Western Mediterranean. Acta Oceanol 23:759–770
- Hansson HG (1998) NEAT (North East Atlantic Taxa): Scandinavian marine mollusca check-list. Internet Ed., Aug. 1998. http://www .tmbl.gu.se
- Hayward PJ, Ryland JS (1995) Handbook of the marine fauna of North-West Europe. Oxford University Press, Oxford
- Hemminga MA, Duarte CM (2000) Seagrass ecology. Cambridge University Press, Cambridge
- Hergueta E (1996) Estudio de las taxocenosis malacológicas asociadas a concrecionamientos de *Mesophyllum lichenoides* (Ellis) Lemoine y a una pradera de *Posidonia oceanica* (Linnaeus) Delile del litoral almeriense. PhD Thesis, University of Málaga, Spain
- Hernández JM, Rolán E, Swinnen F, Gómez R, Pérez JM (2011) Moluscos y conchas marinas de Canarias. Conchbooks, Hackenheim
- Høisæter T (1985) An annotated check-list of Marine molluscs of the Norwegian coast and adjacent waters. Sarsia 71:73–145
- Jacobs RPWM, Huisman WHT (1982) Macrobenthos of some *Zostera* beds in the vicinity of Roscoff (France) with special reference to relations with community structure and environmental factors. Proc Kon Ned Akad Wet C85:335–356
- Jacobs RPWM, Hegger HH, Ras-Willems A (1983) Seasonal variations in the structure of *Zostera* community on tidal flats in the SW Netherlands, with special reference to benthic fauna. Proc Kon Ned Akad Wet C86:347–375

- Kohn AJ (1983) Feeding biology of Gastropods. In: Saleuddin ASM, Wilbur KM (eds) The mollusca, vol 5 physiology (part II). Academic Press, New York
- Krebs CJ (1989) Ecological methodology. Harper and Row, New York
- Le Loeuff P, Intès A (1999) Macrobenthic communities on the continental shelf of Côte-d'Ivoire. Seasonal and diel cycles in relation to hydroclimate. Acta Oceanol 22:529–550
- Ledoyer M (1962) Etude de la faune vagile des herbiers superficiels de Zosteracées et de quelques biotopes d'algues littorales. Rec Trav St Mar End 25:117–235
- Ledoyer M (1966) Écologie de la faune vagile des biotopes méditerranéens accessibles en scaphandre autonome. II. Donnés analytiques sur les herbiers de phanérogames (1). Rec Trav St Mar End 41:135–165
- Longhurst A (1998) Ecological geography of the Sea. Academic Press, London
- Luque ÁA (1984) Contribución al conocimiento de los moluscos gasterópodos de las costas de Málaga y Granada. PhD Thesis, Universidad Complutense de Madrid, Spain
- Luque ÁA (1986) El genero *Mitrella* Risso, 1826 (Gastropoda, Columbellidae) en las costas Ibéricas. Boll Malacol 22:223–244
- Luque ÁA, Templado J (2004) Praderas y bosques marinos de Andalucía. Consejería de Medio Ambiente, Junta de Andalucía, Sevilla
- Marbá N, Terrados J, Templado J (2004) Las praderas de *Cymodocea* nodosa. Producción primaria y fenología. In: Luque AA, Templado J (eds) Praderas y bosque marinos de Andalucía. Consejería de Medio Ambiente, Junta de Andalucía, Sevilla, pp 144–146
- Mattila J, Chaplin G, Eilers MR, Heck KL, O'Neal JP, Valentine JF (1999) Spatial and diurnal distribution of invertebrate and fish fauna of a *Zostera marina* bed and nearby unvegetated sediments in Damariscotta River, Maine (USA). J Sea Res 41:321–332
- Mazzella L, Scipione MB, Gambi MC, Buia MC, Lorenti M, Zupo V, Cancemi G (1993) The Mediterranean seagrass *Posidonia* oceanica and *Cymodocea nodosa*. A comparative overview. The first international conference MEDCOAST 93, Antalya, Turkey, pp 103–116
- Morton JE (1967) Molluscs. Hutchinson University Library, London
- Nakaoka M, Toyohara T, Matsumasa M (2001) Seasonal and between-substrate variation in mobile epifaunal community in a multispecific seagrass bed of Otsuchi Bay, Japan. PSZNI Mar Ecol 22:379–395
- Nobre A (1940) Fauna malacológica de Portugal—I, Moluscos marinhos e das águas salobras. Companhia Editora do Minho, Barcelos
- Nordsieck F, García-Talavera F (1979) Moluscos marinos de Canarias y Madeira (Gastropoda). Aula de Cultura de Tenerife, Spain
- Pallary P (1920) Exploration scientifique du Maroc organisée par la Société de Géographie de Paris et continuée par la Société des Sciences Naturelles du Maroc. Deuxième fascicule. Malacologie (1912). Larose, Rabat/Paris
- Patarnello T, Volckaert FAMJ, Castilho R (2007) Pillars of hercules: is the Atlantic-Mediterranean transition a phylogeographical break? Mol Ecol 16:4426–4444
- Petrakis G, MacLennan DN, Newton AW (2001) Day-night and depth effects on catch rates during trawl surveys in the North Sea. ICES J Mar Sci 58:50–60
- Pielou EC (1969) An introduction to mathematical ecology. Wiley, New York
- Quintas P (2005) Distribución espacial y temporal de los moluscos y anélidos poliquetos asociados a las praderas de Zostera marina L. y Zostera noltii Hornem. en la ensenada de O Grove (Galicia, España). PhD Thesis, University of Vigo, Spain

- Rolán EM (1983) Moluscos de la ría de Vigo 1. Gasterópodos. Thalassas Anexo 1:1–383
- Rolán EM, Otero Schmitt J, Rolán Álvarez E (1990) Moluscos de la ría de Vigo 2. Poliplacóforos, Bivalvos, Escafópodos. Cefalópodos. Thalassas Anexo 2:1–276
- Rueda JL, Salas C (2003) Seasonal variation of a molluscan assemblage living in a *Caulerpa prolifera* meadow within the inner Bay of Cádiz (SW Spain). Estuar Coast Shelf Sci 57:909–918
- Rueda JL, Salas C (2007) Trophic dependence of the merald neritid *Smaragdia viridis* (Linnaeus, 1758) on two seagrasses from European coasts. J Moll Stud 73:211–214
- Rueda JL, Salas C (2008) Molluscs associated with a subtidal Zostera marina L. bed in southern Spain: linking seasonal changes of fauna and environmental variables. Estuar Coast Shelf Sci 79:157–167
- Rueda JL, Salas C, Gofas S (2000) A molluscan community from coastal bioclastic bottoms in the Strait of Gibraltar area. Iberus 18:95–123
- Rueda JL, Fernández-Casado M, Salas C, Gofas S (2001) Seasonality in a taxocenosis of molluscs from soft bottoms in the Bay of Cádiz (southern Spain). J Mar Biol Assoc UK 81:903–912
- Rueda JL, Urra J, Salas C (2008) Diel and seasonal variation of a molluscan taxocoenosis associated with a *Zostera marina* bed in southern Spain (Alboran Sea). Helgol Mar Res 62:227–240
- Rueda JL, Gofas S, Urra J, Salas C (2009a) A highly diverse molluscan assemblage associated with eelgrass beds (*Zostera* marina L.) in the Alboran Sea: micro-habitat preference, feeding guilds and biogeographical distribution. Sci Mar 73:669–700
- Rueda JL, Marina P, Urra J, Salas C (2009b) Changes in the composition and structure of a molluscan assemblage due to eelgrass loss in southern Spain (Alboran Sea). J Mar Biol Assoc UK 89:1321–1323
- Russell-Hunter WD (1983) The Mollusca. Vol. 6. Ecology. Academic Press, Orlando
- Russo GF, Vinci D (1991) The hand-towed net method in *Posidonia* oceanica beds: 1. A preliminary study on the sample size for gastropod taxocene in a shallow stand. Posidonia Newslett 4:27–31
- Russo GF, Fresi E, Vici D, Chessa LA (1984a) Mollusk syntaxon of foliar stratum along a depth gradient in a *Posidonia oceanica* (L.) Delile meadow: diel variability. In: Boudouresque CF, Jeudy de Grissac A, Olivier J (eds) International workshop on *Posidonia oceanica* Beds. GIS Posidonie Publ., Marsella, pp 303–310
- Russo GF, Fresi E, Vici D, Chessa LA (1984b) Mollusk syntaxon of foliar stratum along a depth gradient in a *Posidonia oceanica* (L.) Delile meadow: seasonal variability. In: Boudouresque CF, Jeudy de Grissac A, Olivier J (eds) International Workshop on *Posidonia oceanica* Beds. GIS Posidonie Publ., Marsella, pp 311–318
- Russo GF, Vinci D, Scardi M, Fresi E (1991) Mollusk syntaxon of foliar stratum along a depth gradient in a *Posidonia oceanica* bed: 3. A year's cycle at Ischia Island. Posidonia Newslett 4:15–25
- Salas C (1996) Marine bivalves from off the Southern Iberian Peninsula collected by the Balgim and Fauna 1 expeditions. Haliotis 25:33–100
- Sánchez-Jerez P, Barberá-Cebrian C, Ramos-Esplá A (1999) Comparison of the epifaunal spatial distribution in *Posidonia* oceanica, Cymodocea nodosa and unvegetated bottoms: importance of meadow edges. Acta Oceanol 20:391–405
- Sfriso A, Birkemeyer T, Ghetti PF (2001) Benthic macrofauna changes in areas of Venice lagoon populated by seagrasses or seaweeds. Mar Environ Res 52:323–349

- Tebble N (1966) British bivalve seashells: a handbook for identification. Royal Scottish Museum, Edinburgh
- Templado J (1982) Moluscos de las formaciones de fanerógamas marinas en las costas del Cabo de Palos (Murcia). PhD Thesis, Universidad Complutense de Madrid, Spain
- Templado J (1984) Las praderas de *Posidonia oceanica* en el sureste español y su biocenosis. In: Boudouresque CF, Jeudy de Grissac A, Olivier J (eds) International workshop on *Posidonia oceanica* Beds. GIS Posidonie Publ., Marsella, pp 159–172
- Templado J, Guerra A, Bedoya J, Moreno D, Remón JM, Maldonado M, Ramos MA (1993) Fauna marina circalitoral del Sur de la Península Ibérica: Resultados de la campaña oceanográfica "Fauna 1". Museo Nacional de Ciencias Naturales. CSIC, Madrid
- Terlizzi A, Russo GF (1997) The molluscan taxocoenose of differently-exposed *Cymodocea nodosa* beds: year-long structural patterns and sampling methods. Boll Malac 33:77–82

- Thompson TE, Brown GH (1976) British opisthobranch molluscs. Keys and notes for the identification of species. Academic Press, London
- Tuya F, Pérez J, Medina L, Luque A (2001) Variaciones estacionales de la macrofauna de tres praderas de *Cymodocea nodosa* en Gran Canaria (centro-este del Océano Atlántico). Cienc Mar 27:223–234
- Underwood AJ (1997) Experiments in ecology: their logic design and interpretation using analysis of variance. University Press, Cambridge
- Vance DJ (1992) Activity patterns of juvenile penaeid prawns in response to artificial tidal and day-night cycles: a comparison of three species. Mar Ecol Prog Ser 87:215–226
- Vance DJ, Heales DS, Loneragan NR (1994) Seasonal, diel and tidal variation in beam trawl catches of juvenile grooved tiger prawns, *Penaeus semisulcatus* (Decapoda: Penaeidae) in the Embley River, north-eastern Gulf of Carpentaria, Australia. Aust J Mar Fresh Res 45:35–42